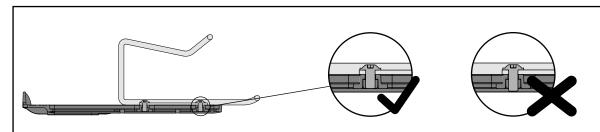
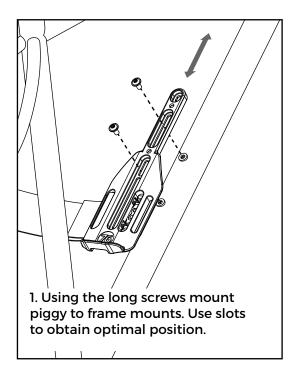
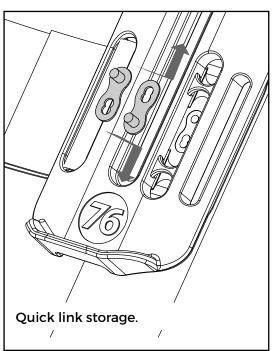
## THE PIGGY MOUNTING INSTRUCTIONS

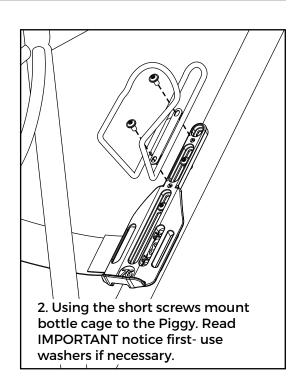


## **IMPORTANT!**

To prevent damage to your frame we recommend fitting your bottle cage to the piggy to check that the end of the screws do not protrude out of the piggy housing. Use the provided washers to stop the screw protruding.







The use of side access bottle cages may be necessary for some frame designs.

Ensure the strap is tight before each ride.

info@76projects.com

